



et.



Rave Series direct vent gas fireplaces



modern style best value

The Rave is the best-value modern and linear fireplace available. Its long, unbroken ribbon of flame dances within a sleek landscape design to provide elegant warmth and ambiance. Explore unique placements and create a custom look with diverse finishing options. Experience all the Rave. Add modern style and proven value to your home or office.

Features

- 32" or 42" viewing area
- Moderate heat output-20,000 to 26,000 BTUs
- Multiple interior finishing options

- Convex or flat front options
- Enhanced safety with the IntelliFire™ Ignition System

IntelliFire[™] Ignition System

The IntelliFire[™] Ignition System (IPI) is an advanced intermittent pilot ignition system. IPI constantly monitors ignition, ensures safe functioning and conserves up to \$10/month in energy costs. To learn more, visit heatilator.com.

Direct Vent Technology


Direct Vent fireplaces remove 100% of combustion exhaust and odors outside of the home. These sealed fireplaces provide optimal heat, conserve energy and ensure clean, safe indoor air quality. To learn more, visit heatilator.com.

Cover: Rave 32 shown with Deco front in black, reflective black glass liner and ceramic fiber stones. **Above:** Rave 42 shown with Illusion front in black and black glass media.


Options

Front Options


Finish your Rave with clean lines, or add depth with a convex design.



Deco/Rave 42



Deco/Rave32



Front Finishes

U.S. Efficiencies

off to maintain a constant temperature.





Steady State - Since most homeowners use their fireplaces for an extended time while they are in the room, Steady State measures how efficiently your fireplace converts fuel to heat once it is warmed up and

AFUE - AFUE rating is more typically used with appliances, like your furnace, that continually cycle on and

Black

Bronze

Interior Options

The flames rise through translucent crushed glass for a modern flare or add logs for a fusion of traditional elements.



Black Glass



Crystal Glass



Ceramic Fiber Stones

Reflective Liner Option

Fade resistant black glass liner multiplies the flames and adds intensity to the fire.



Remote Control Option

Quickly and easily control your comfort with a mounted or remote control.



Rating	RAVE4013I	RAVE3012I	
Steady State	75.3% (NG), 75.3% (LP)	60.5% (NG), 65.1% (LP)	
AFUE	59.5% (NG), 64.4% (LP)	57.37% (NG), 63.0% (LP)	

Rating	RAVE4013I	RAVE3012I
EnerGuide (CSA P.4.1-02)	60.6% (NG), 63.4% (LP)	57.41% (NG), 61.6% (LP)

Canada Efficiencies EnerGuide (CSA P.4.1-02) - EnerGuide is a rating used in Canada to measure

annual fireplace efficiency.

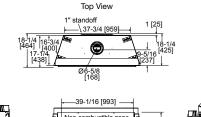
running in a "steady state".

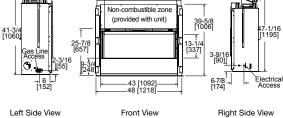
Value Dependability Most Recognized Brand

Technical Specifications

MODEL	FRONT WIDTH		BACK WIDTH		HEIGHT		DEPTH		VIEWING AREA	BTU/HR INPUT
WIUDEL	UNIT	FRAMING	UNIT	FRAMING	UNIT	FRAMING	UNIT	FRAMING	VIEWING AREA	BTU/HK INPUT
RAVE4013I	48" (1218mm)	50" (1270mm)	37-3/4" (959mm)	50" (1270mm)	41-3/4" (1060mm)	42-1/4" (1073mm)	18-1/4" (425mm)	18-1/4" (464mm)	39-1/16" X 13-1/4" (993mm x 337mm)	26,000
RAVE3012I	36-3/4" (933mm)	37-3/4" (959mm)	25-3/4" (654mm)	37-3/4" (959mm)	37" (914mm)	36-1/2" (927mm)	18-1/4" (465mm)	18-1/4" (464mm)	27-1/4" X 13-1/4" (692mm x 292mm)	20,000

RAVE4013I Dimensions



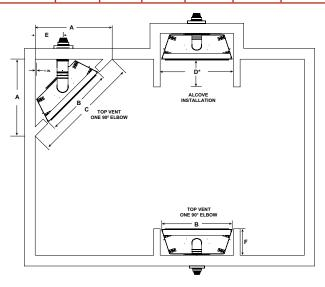


Front View

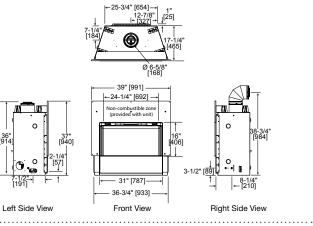
Clearances

Left Side View

MODEL	А	В	С	D	E	F
RAVE4013I	53-1/2" (1347mm)	48" (1218mm)	75" (1905mm)	See install manual for	19-9/32" (490mm)	18-1/4 " (451mm)
RAVE3012I	46-3/4" (1188mm)	37-3/4" (959mm)	63-1/8" (1603mm)	mantel & wall projections	15-1/16" (383mm)	18-1/4" (476mm)



RAVE3012I Dimensions Top View



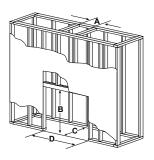
Framing

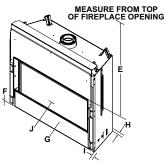
ПĨ

6

36" [914]

MODEL	A	B	C	D	E
	Rough open-	Rough open-	ROUGH OPEN-	ROUGH OPEN-	CLEARANCE
	Ing (Width)	Ing (height)	ING (DEPTH)	ING (WIDTH)	TO CEILING
RAVE4013I	8-5/8"	42-1/4"	18-1/4"	50"	31"
	(219mm)	(1073mm)	(464mm)	(1270mm)	(787mm)
RAVE3012I	8-5/8"	36-1/2"	18-1/4"	37-3/4"	31"
	(219mm)	(927mm)	(464mm)	(959mm)	(787mm)





MODEL	F	G	H		J
	COMBUSTIBLE	COMBUSTIBLE	BEHIND	SIDES OF	FRONT OF
	FLOOR	FLOORING	APPLIANCE	APPLIANCE	APPLIANCE
RAVE4013I	0"	0"	1"	1"	36"
	(0mm)	(0mm)	(25mm)	(25mm)	(914mm)
RAVE3012I	0"	0"	1"	1/2"	36"
	(0mm)	(0mm)	(25mm)	(13mm)	(914mm)

The rough framing dimensions shown represent the distance from stud to stud only and do not take into consideration the addition of drywall. Please refer to installation instructions for complete specifications and drawings when installing this product. Go to heatilator.com to download.

Available From

st name in f

800-927-6841 | heatilator.com

facebook.com/Heatilator

twitter.com/Heatilator

youtube.com/HeatilatorFireplaces

Limited Lifetime Warranty¹ The strongest in the industry, Heatilator provides a limited lifetime warranty on gas-burning products of the most important aspects: firebox and heat exchanger.

The information provided in this literature is for planning purposes only and subject to change. Please consult the installation manual for actual installation. Actual product appearance may differ from product images.

¹ For full warranty details go to heatilator.com.

c(UL)US LISTED

